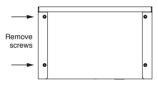


Mounting wings for N-Series encoders and decoders, under-table or wall-mounting

STEP 1

Remove 2 screws from bottom of unit.

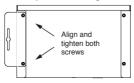




DO NOT REMOVE ALL SCREWS AT ONCE

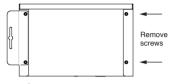
STEP 2

Align and secure first wing to bottom of unit. Verify screws are tight.





Remove remaining two screws.

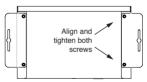




DO NOT REMOVE ALL SCREWS AT ONCE

STEP 4

Complete installation by securing second wing. Verify all screws are tight.



Please contact SVSi technical support at support@svsiav.zendesk.com or 256.461.7143 x9900 for any installation issues. www.svsiav.com • 256.461.7143 @b000cMw0SREV1.0